









SIGNBRIDGE PLUS 150 W DIMMABLE LED DRIVER

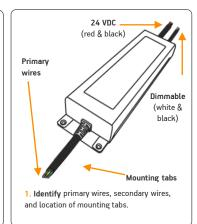
INSTALLATION GUIDE FOR MODEL: BPSP-150-12V.1-B

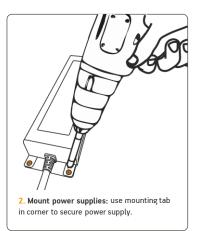
READ THE INSTRUCTIONS CAREFULLY BEFORE MOUNTING

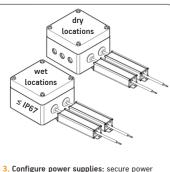
- Power supply operating temperature is from -40 to +45 °C. To ensure adequate ventilation, mounting power supplies without a secondary enclosure is recommended.
- Space power supplies by standard knockout locations 19 mm minimum. If two or more power supplies are used, spacing must be at least 25 mm end-to-end, and 102 mm on each side. Power supply spacing to thermoplastic, wood, fibre, or other combustible enclosure materials must be 25 mm.
- Ensure power supplies are not overloaded by verifying output current is less than 12.5 DC amps. For best performance recommending up to 10 DC amps.
- Use of photocells or timing device is recommended to ensure power supplies are off during day light hours, when sign illumination is not needed. Higher daytime temperatures and unnecessary operation may shorten power supply lifetime.



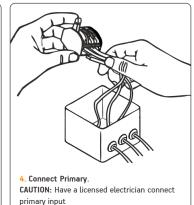


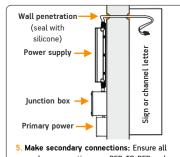




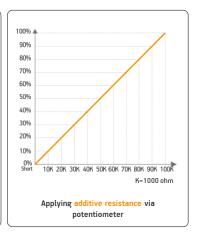


3. Configure power supplies: secure power supplies to junction box. Power supplies may be joined together in a wide array of configurations. For wet locations use a junction box that has IP class for wet locations.





secondary connections: Ensure all secondary connections RED-TO-RED and BLACK-TO-BLACK. If wires go through wall - seal with silicone to avoid water damage. Also check and fix with gasket or other rubber material sharp edges because it can damage the wire and there could occur short circuit connections



© 2024, All rights reserved BaltLED, UAB. Specifications are subject to change without notice